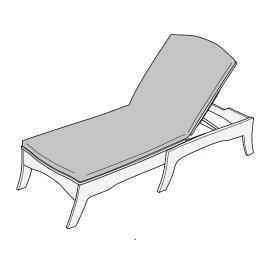
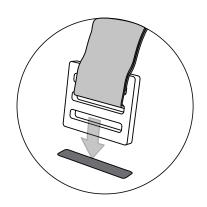
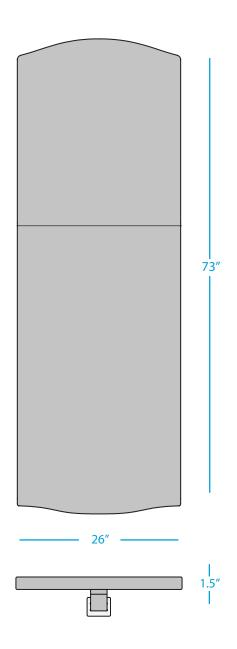


WEIGHT: 5 LB





Strap and buckle system for easy attachment to the Chaise. Located on bottom of cushion.



## **FEATURES**

- Designed for the Legacy Chaise
- Perfect for residential or commercial settings
- Built to withstand the harsh outdoor environment
- Crafted of high quality, outdoor fabrics
- EZ-Dri foam interior allows fast water drainage and air circulation
- Secure in place with easy strap and buckle system
- · Adds comfort, style, and convenience

## **AVAILABLE FABRICS**

Available in all marine grade, sling grade, and furniture grade fabrics. Over 400 options available. See website or catalog for details.